

LESSONS & RENTALS

SKI & SNOWBOARD SCHOOL

A lesson with one of our expert instructors will help you improve quickly so you can enjoy skiing or riding more. Every lesson comes with lift line priority access and our Ski School 100% satisfaction guarantee. Book online at MammothMountain.com/Lessons.

Rental & Demo Shops offer slopeside pick-up, drop-off of rental skis and snowboards in town. Located at each base lodge and at the Mountain Center in The Village. Book online at MammothMountain.com/Rentals.



BE IN THE KNOW WITH THE FREE MAMMOTH APP



Check in each morning to plan your day and find out if you should head to powder stashes, carve some corduroy, or take some playful park laps.

TICKETS & RELOADS

From the app, you can purchase new tickets or reload your existing ticket and head straight to the lifts. Once you have your ticket, you can add more days right from your phone.

Witness the action all over the mountain from 9 different webcams or check out what's going on in The Village.

TRACK YOUR TURNS

The dashboard tracks your trails, vertical, altitude, number of runs, top speed, and more. Track solo or create a group and see who can make it on the leaderboard.







HTOMMAM.008 MAMMOTHMOUNTAIN.COM



SLOPESIDE RENTALS & DEMOS

Never drag equipment up to the mountain again. Mammoth and adjustments, free overnight storage, and the best fleet

EARN YOUR TURNS

UPHILL SKINNING & SPLITBOARDING

Eight uphill routes are accessible from each of our base lodges during operating hours (see trail map on reverse side). A special uphill pass is required – Ikon Pass Holders can get a free uphill pass. Skins or climbing scales are required for skis and splitboards while ascending. Uphill routes may be closed at any time. All uphill routes are closed for the entire day when Ski Patrol is performing on-hill avalanche mitigation work. Route open/closed designations correlate with specific chairlifts, so check the trail status and conditions reports at MammothMountain.com/Uphill or on the Mammoth App before heading up.

EVENTS

Mammoth Mountain is home to some of the most incredible events on and off the snow, please check MammothMountain.com/Events for a current calendar. EVENTS SUBJECT TO CHANGE

Opening Day 23 Thanksgiving Holiday Dinners 24 Holiday Tree Lighting in The Village

DECEMBER

at Tamarack XC Ski Center (TXC) Night of Lights 22-25 Full Moon Snowshoe Tours at TXC 22-26

Sunset Snowshoe Tours

Après at Canyon Lodge Every Friday & Saturday thru April 13 28-29

Unbound Series 30-31 Sunset Snowshoe Tours at TXC 31 New Year's Celebrations

JANUARY - SAFETY MONTH

Woolly's Dance Party Every Saturday thru March 12-14 Sunset Tours at TXC

20-23 Far West Masters Speed Series 22-24 Full Moon Snowshoe Tours at TXC 27-28 Unbound Series

Toyota U.S. Grand Prix 6–11 U.S. Revolution Tour **17, 18, 24, 25** Unbound Series 17-19, 24 Sunset Snowshoe Tours at TXC Full Moon Snowshoe Tours at TXC 22-23

MARCH

3-6 **Futures Tour** 8-10 **Unbound Series** 15-16 Sunset Snowshoe Tours at TXC 22-24 JLA Banked Slalom Far West U12 Championships 28-31 Easter Festivities 31


APRIL 5-7

Mammoth Invitational Annual Pond Skim 19-21 Far West Super G Finals Mammoth Caldera Burn

Party in the Park **B4BC** Love Your Peaks 25-28 Memorial Day Weekend Festivities

OFF-HILL ACTIVITIES

If you're looking for something else to do besides skiing or snowboarding, there is plenty of fun to be had on and off the hill. Check the free Mammoth App for more info, or go to MammothMountain.com/Activities.



WOOLLY'S ADVENTURE SUMMIT

NEW! Mountain Coaster

Hang on tight for this exhilarating journey on Mammoth's new, year-round Mountain Coaster. Zip down the mountain terrain and weave through the trees on a smooth, gliding toboggan while taking in the views and letting out a scream (or three). Winter operations subject to weather conditions.

Tube Park

Skip the uphill hike and catch a lift to the top, then speed down the groomed lanes as fast as you dare in a high-speed snow tube. The Tube Park is all-time fun for all ages with a large snow play area with snack bar offering hot cocoa and adult beverages.

2-hour tubing sessions are offered hourly starting at 10AM, with a 1-hour twilight session to end the day. Walkups for sessions are welcome based on availability.

Snow Play Area

Perfect for mini adventurers who aren't ready to ride the mountain coaster or the tube park, guests get all-day access to the snow play area with your tube park ticket. Start with a snowman, shred on a surf sled, and tube ride on the Merry-Go-Round.

Reservations are highly recommended. Book your tickets at MammothMountain.com/Tubing.

Located between The Village and Main Lodge, ESTA Red Line shuttle stop #19.



SNOWMOBILE ADVENTURES

Get off the beaten path and take in the sights on a snowmobile adventure through the High Sierra. Mellow cruisers and hard chargers alike will find big fun exploring over 100 miles of tree-lined trails and massive meadows on a 90-minute guided excursion. Departs at 8:15AM, 10:15AM, and 1:15PM. Book your tour online at MammothMountain.com/Snowmo.

Located next to the Main Lodge parking lot.



TAMARACK CROSS-COUNTRY SKI CENTER (TXC)

Explore the Mammoth Lakes Basin on cross-country skis or snowshoes for some scenic family adventures or buttkicking fun across 19+ miles (30+ kilometers) of secluded, groomed, world-class trails. Rentals, lessons, guided tours and season passes are available. Located at Tamarack Lodge.



SCENIC GONDOLA RIDES

Take an aerial ride to the summit for 360° views of the surrounding peaks and alpine lakes. Snap a selfie at the summit sign and enjoy lunch at the Eleven53 Café. Load the Panorama Gondola across from the Main Lodge west entrance. Check Lift & Trail Status online or on the Mammoth App beforehand to avoid weather holds.



ON-MOUNTAIN DINING

BROADWAY MARKETPLACE

Cafeteria-Style Breakfast & Lunch, Main Lodge

YODLER RESTAURANT & BAR

Dine-In Lunch & Dinner, across from Main Lodge

MOUNTAINSIDE BAR & GRILL

Dine-In Breakfast, Lunch & Dinner, across from Main Lodge, inside Mammoth Mountain Inn

GRIZZLY SQUARE MARKETPLACE

Cafeteria-Style Breakfast & Lunch, Canyon Lodge

CANYON COFFEE

Grab & Go Breakfast & Lunch, Canyon Lodge

THE MILL

Cafeteria-Style Breakfast & Lunch, base of Stump Alley Express (Chair 2)

THE LUNCHBOX

Grab & Go Lunch, bottom of Roller Coaster Express (Chair 4)

FOWL LANGUAGE

Cafeteria-Style Lunch, Eagle Lodge

McCOY MARKETPLACE

Cafeteria-Style Lunch, McCoy Station

COCA-COLA LOUNGE Family-Friendly Dining Area, McCoy Station

ELEVEN53 CAFÉ Cafeteria-Style Lunch, the Summit

THE OUTPOST 🖬

Outdoor Cafeteria-Style Lunch, base of Chairs 13 & 14



OFF-MOUNTAIN DINING

Lunch & Dinner • The Village at Mammoth Food Network stars and James Beard award finalist,

Bryan Voltaggio and his Michelin-starred brother, Michael Voltaggio deliver a modern flare to authentic Italian staples and thoughtfully crafted cocktails.

NEW! THE PATTY SHACK Lunch & Dinner • The Village at Mammoth

Relive the 80's ski movie era while savoring mouthwatering smash burgers, hot fries, and famous Boozy Milkshakes.

THE LAKEFRONT

Dinner Only • Inside Tamarack Lodge Mammoth's most intimate fine dining experience. A true culinary

gem nestled inside the historic lodge offering stunning views with a gourmet menu and wine list. Reservations recommended.

WHITEBARK RESTAURANT & LOUNGE Breakfast, Lunch & Dinner • The Village at Mammoth,

Inside The Westin Monache Resort A contemporary ambiance and sophisticated menu.

All dining locations in The Village are easily accessible by taking the Village Gondola down from Canyon Lodge, or using the Ski Back Trail (see map on reverse).

Visit our Dining Guide for specific offerings at each location — MammothMountain.com/Dining

LODGING STAY WHERE YOU PLAY

From The Village to the Lakes Basin and the slopes, find the widest selection of rooms, cabins, condos and luxury homes, each with full hotel services and convenient access to ski area amenities. Whether you're after affordability, rustic charm, convenience, luxury, or a little of each, you'll find exactly what you're looking for with the Mammoth Lodging Collection.



THE VILLAGE LODGE The Heart of Mammoth

in The Village at Mammoth



THE WESTIN MONACHE RESORT

Full-Service Luxury in The Village at Mammoth



SPRINGS RESORT Your Mountainside Home at Eagle Lodge



MAMMOTH MOUNTAIN INN Gateway to Adventure at Main Lodge



A Classic Lakeside Retreat in the Mammoth Lakes Basin

TAMARACK LODGE

The Ultimate in Comfort & Convenience at Various Locations Throughout

LUXURY HOME RENTALS



CALIFORNIA'S FAMILY MOUNTAIN

PLUS, KIDS 12 & UNDER SKI & RIDE FREE

JuneMountain.com



BE SAFE & HAVE FUN

and fun mountain experience. We insist upon personal

responsibility and respect for others and our environment. SAFETY GUIDI To ensure fun for all, irresponsible behavior such as rude conduct or gestures, defacing property and violating the standards below, is not tolerated and could result in losing your lift privileges. For more information about guest safety

or mountain operations, scan the QR code to learn more.

- Caution snowmobiles, snowcats and snowmaking may be encountered at any time.
- Always brake your speed when entering a SLOW ZONE. Match your speed to the flow of traffic.
- Ski defensively expect the unexpected. Reckless or irresponsible skiing or riding will not be tolerated.
- You will not be permitted to load a lift or ski/ride a trail if you are visibly under the influence of drugs or alcohol.
- Skinning uphill is permitted only during operating hours, and requires a special pass with a visible arm band. All uphill routes are closed for the entire day when Ski Patrol is performing on-hill avalanche mitigation work.
- Never duck a roped or signed closure.
- Don't cut in front of others in the lift line.
- Please don't throw snowballs or spray others with snow.
- Refrain from using profanity around others—this is a family-friendly resort.
- No smoking/vaping in public spaces, including lift lines.
- Focus on lift loading, not your cell phone or electronic device. • No open containers in lift lines or on lifts.
- Please don't litter. Trash and recycling bins can be found at all base lodges.

KNOW THE CODE

Skiing and snowboarding can be enjoyed in many ways. At ski areas, you may see people using alpine skis, snowboards, telemark skis, cross-country skis, and other specialized equipment, such as that used by people with disabilities. Regardless of how you decide to enjoy the slopes, always show courtesy to others and be aware that there are elements of risk in skiing that common sense and personal awareness can help reduce, but never eliminate. Observe the code listed below, skiing experience. Know and obey the code. It's your responsibility.

- Always stay in control. You must be able to stop or avoid people or objects.
- People ahead or downhill of you have the rightof-way. You must avoid them.
- Stop only where you are visible from above and do not restrict traffic.
- Look uphill and avoid others before starting downhill or entering a trail.
- Read and obey all signs, warnings and hazard markings. • Keep off closed trails and out of closed areas.
- You must know how, and be able to load, ride and unload lifts safely. If you need assistance, ask the lift attendant.
- Do not use lifts or terrain when impaired by alcohol or drugs. If you are involved in a collision or incident, share your contact information with each other and an employee.

MAKE A PLAN



KNOW THE ZONE

SHOW COURTESY

STOP ON THE SIDE



TO OTHERS



CALIFORNIA STATE PENAL CODE

The following misdemeanors are punishable by a fine of up to \$1,000. Violators will also lose lift privileges.

- Skiing/riding within or entering a CLOSED area. PC 602(r). Leaving the accident scene if involved in a collision, except to notify authorities or obtain assistance. PC 653i.
- Skiing/riding without a valid lift ticket or pass.

VISIT MAMMOTHMOUNTAIN.COM/SAFETY FOR A COMPLETE LIST OF ON- AND OFF-HILL STANDARDS.

INFORMATION

LIFT HOURS: 8:30AM – 4PM, DAILY. Weather and conditions permitting. Subject to change during the season. Check out MammothMountain. com or the Mammoth App for current hours.



Please be advised that trail rating symbols are relative to each could be easier or more difficult than a blue square trail at a different resort. No matter your ability, when skiing/riding for the first time on any mountain, start on the easiest runs and work your way up to familiarize yourself with the area.

Hazards and obstacles may exist throughout the season. Flags, fencing, poles, signage, and padding are used by the ski area to mark known locations of potential obstacles and hazards. These markers do not guarantee your safety and will not protect you from injury. As part of "Your Responsibility Code", it is your duty to avoid all obstacles and hazards, including those that are marked.

the right that are located around Canyon Lodge, The Village Ski Back Trail, or Eagle Lodge.



MOUNTAIN FACTS

VERTICAL RISE BASE ELEVATION SUMMIT ELEVATION AVERAGE SNOWFALL SKIABLE TERRAIN SUNNY DAYS PER YEAR 300 average **SNOWMAKING NUMBER OF LIFTS**

3,100 ft / 945 m 7,953 ft / 2,424 m 11,053 ft / 3,369 m

NUMBER OF TRAILS TERRAIN BREAKDOWN

350 in / 889 cm 3,500+ ac / 1,416+ ha

13% Easiest, 27% Slightly Difficult, 23% Difficult, 24% Very Difficult, 13% Extremely Difficult

CHAIR LIFTS & GONDOLAS

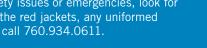
CHAIR LIFTS & GUNDULAS		
NAME	TYPE/CAPACITY	TIME
Broadway Express - 1	Express Quad	4:04
Stump Alley Express - 2	Express Quad	5:50
Face Lift Express - 3	Express Quad	2:33
Roller Coaster Express - 4	Express Quad	4:02
High-Five Express - 5	Express Quad	3:43
Unbound Express - 6	Express Quad	2:40
Chair 7	Triple	6:12
Chair 8	Triple	6:48
Cloud Nine Express - 9	Express Six	6:00
Gold Rush Express - 10	Express Quad	5:40
Discovery Chair - 11	Express Quad	2:40
Chair 12	Double	6:12
Chair 13	Double	4:54
Chair 14	Double	7:18
Eagle Express - 15	Express Six	5:27
NEW! Canyon Express - 16	Express Six	5:36
Schoolyard Express - 17	Express Quad	3:51
Chair 20	Triple	6:00
Chair 21	Triple	6:24
Chair 22	Triple	7:24
Chair 23	Triple	5:28
Chair 25	Quad	9:24
Lower Panorama Gondola	Eight	3:08
Upper Panorama Gondola	Eight	3:48
Village Gondola	Fifteen	4:45

IN CASE OF EMERGENCY, CALL 760.934.0611

uniformed employee of the nature of the injury, as well as a description and location of the injured person.

SKI PATROL

To report safety issues or emergencies, look for Ski Patrol in the red jackets, any uniformed employee, or call 760.934.0611.



AVALANCHE RESCUE SYSTEM

Ski Patrol utilizes standard 457 kHz avalanche transceivers and the RECCO avalanche rescue system to facilitate rapid location of burials. Neither of these systems prevent avalanches, or guarantee location nor survival. To avoid accidents, become informed of potential hazardous areas, use common sense, and always ride with a buddy on powder days.

For assistance and safety tips, look for Mountain Hosts with the yellow patch on their jackets.



Mammoth Mountain is committed to environmental sustainability, which is why we print our trail map on Stone Paper® products — an eco-friendly, paper alternative made from minerals. No trees, water, or hazardous chemicals were used in production. StonePaperInfo.com



U BOUND 25+ YEARS OF PROGRESSION



- Main Park (Main Lodge)
 Mammoth's largest pro-level terrain park.
- MULTIPLE LARGE XL JUMP LINES, CREATIVE TRANSITION FEATURES & XL JIB SET UPS



- STEP DOWNS, KICKERS, HIPS AND NATURAL JIBS
 WHEN SNOW CONDITIONS ALLOW
- SOUTH PARK (Roller Coaster Express, Chair 4) our longest park has reached iconic status for good eason: creative jibs and transition features, one of the best 3-packs of jumps on earth and AM light.

• RAILS, BOXES, WALLRIDES & SNOW FEATURES TRANSITION PARK (CHAIR 20) Taking inspiration from skate parks and surf spots around the world.

• MEDIUM – LARGE SNOW FEATURES

• BOWLS, HIPS, SPINES & OTHER CREATIVE SNOW FEATURES

JIBS & MORE (Roller Coaster Express, Chair 4)

Protected from the elements, this park is where our cat crew let's their creativity run wild.

• LARGE JIB FEATURES

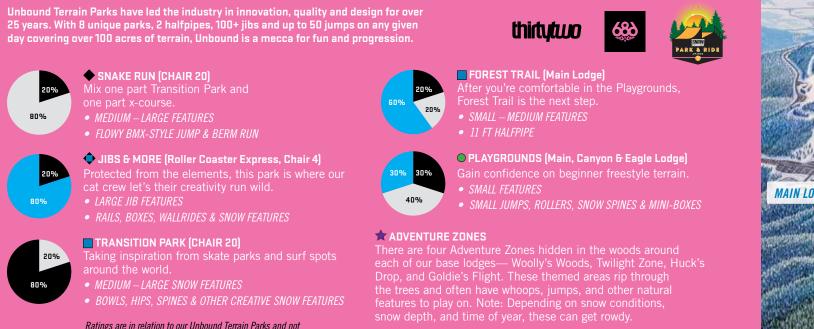
SNAKE RUN (CHAIR 20)
Mix one part Transition Park and one part x-course.

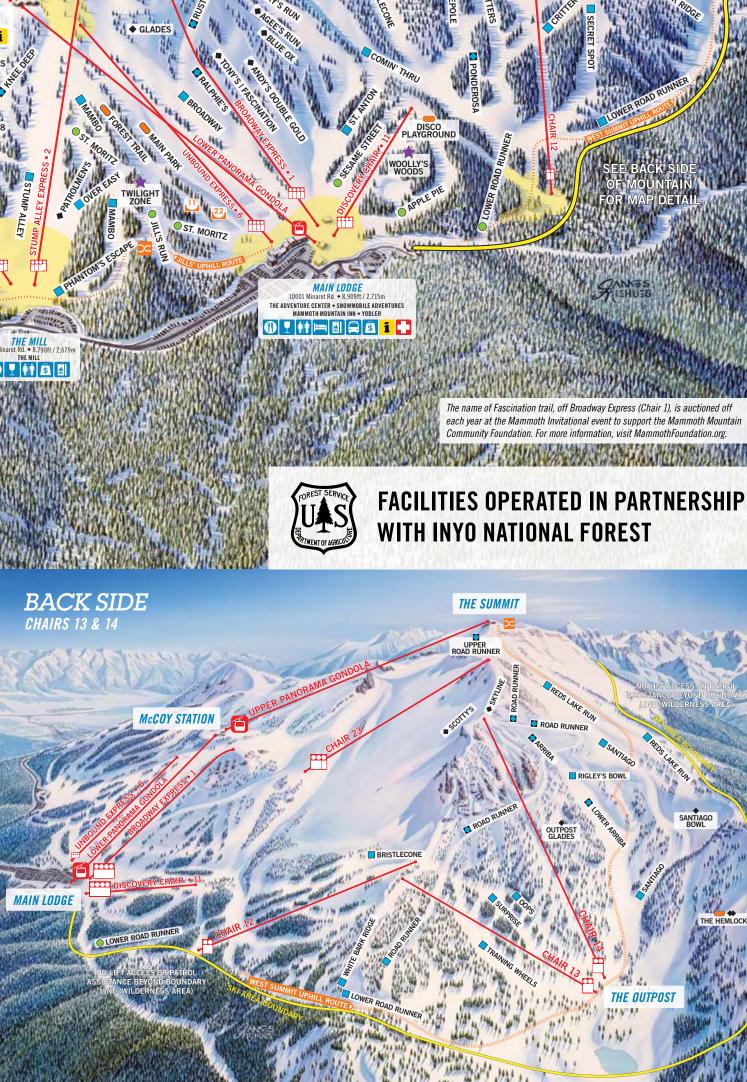
Ratings are in relation to our Unbound Terrain Parks and not necessarily representative of the actual trail or surrounding trails.



JUMPS TRANSITION FEATURES







smartwater YETI DAKINE () SAPPHIRE NORTH

◆ SCOTTY'S

SMITH Spot ATHLETIC MMelin

